# Community Information Carmel Valley











## **CARMEL VALLEY**

Carmel Valley located in North County Coastal San Diego came to be in February of 1975. Originally called North City West by the City Council the name was later changed to Carmel Valley in the early part of the 1990's. Carmel Valley was designed as a master planned community and become a model for other master planned communities in San Diego to follow. Like any good master planned community parks and recreation areas were set aside as well as many walking, running and biking trails. While the development of Carmel Valley was going strong Torrey Hills jut south of Carmel Valley was forming as another master planned community sharing the same zip code 92130 as Carmel Valley. In 1988 voters approved the formation of Torrey Hills after a total of 1,806 acres of Los Peñasquitos Canyon was dedicated to the city as open space preserve in exchange for the urban development of the total 178 acres of Torrey Hills.

Some of the features of this area are it's award winning schools, parks, community, proximity to the beach, about a 5 minute drive to Torrey Pines State Park and Beach or Del Mar Beach. Since Route 56 opened which includes the Route 56 local bypass off of the 5 the commute in and out of Carmel Valley is a breeze. Carmel Valley's reputation is one of families with high parent participation in their children's schools and activities.

The City of San Diego has been called a "City of Villages," and Carmel Valley is one of those villages.

Carmel Valley is a master planned community that began with the institutional name "North City West." When originally proposed, the residents of Del Mar were concerned about the impact of this new development.

The Carmel Valley name comes from the community's location—in a wide valley immediately to the north of Carmel Mountain, which is a minor feature at the intersection of I-5 and SR-56.

Originally only occupying a small area, Carmel Valley has grown by leaps and bounds. With the development of Torrey Hills and other adjacent areas (which I will include in "Carmel Valley," even though they are not part of the original planning area), the community now fills the entire 92130 zip code.

Carmel Valley is often grouped into the area known as "North County," where North County consists of areas like Carlsbad, Encinitas, Escondido, Oceanside, Poway, San Marcos, Solana Beach and Vista. In reality, due to its ties with the City of San Diego, Carmel Valley has more in common with its southern neighbors: Sorrento Valley and La Jolla.

The community of Carmel Valley has a bit of an identity problem. We are Carmel Valley, at the foot of Carmel Mountain. However, there is a community of Carmel Mountain (or Carmel Mountain Ranch) on the I-15 corridor, near Rancho Penasquitos. And there's another Carmel Valley in California, adjacent to the City of Carmel (on the Monterey penninsula, in northern California), which adds to the confusion. If you have a sharp eye, you'll occasionally see pictures of the northern California community where the author meant otherwise.

The area, positioned roughly half-way up the San Diego County coastline, is convenient to almost everything. Located adjacent to the beaches at Del Mar



and Torrey Pines (and Torrey Pines Reserve), with UCSD and its surrounding biotech and communications industries only minutes away. To the immediate south lie Sorrento Valley and La Jolla's Golden Triangle, which are large employment centers complete with a shopping mall and many fine restaurants. A quick twenty minute drive south brings you to the airport, downtown San Diego, Balboa Park, the Zoo, Mission Bay, Sea World and more. To the north are developing centers around La Costa and Palomar Airport, as well as the Flower Fields and Legoland. In the next few years, the completion of SR-56 will connect the community with the eastern suburbs of San Diego—Poway, Rancho Bernardo, Escondido and more. This area provides access to more jobs, more shopping, and cultural spots such as the California Center for Performing Arts and the Wild Animal Park.

In addition to all this, Carmel Valley will be at the start of the San Dieguito River Park, which will wind from the Pacific Ocean at the Del Mar Fairgrounds to the mountains near Julian.

The weather here is great, as long as you don't like much change. I always tell people that we have two seasons: shorts and long pants. If you expect it to be hot here because we're so far south, or expect it to be dry here because we're in the desert, you'd only be partly right. A warm summer day might be in the 80s, with a cold winter day in the 50s. Of course, it almost always gets cool at night and we get lots of fog and clouds. The weather is really controlled by the nearby Pacific Ocean, which moderates the temperature and keeps the humidity up (humidity tends to be 70% to 90%). Of course, we don't get much rain (10 inches per year on average).

Given the cost of housing and the recent run-up in prices, there's a lot of local interest in real estate. If you're thinking about moving into the area, be ready for a shock (unless you're from San Francisco!) There are lots of big tract houses on small lots—the current trend seems to be a 4000 sq. ft. house on a 6000 sq. ft. lot.



#### **Early History of Carmel Valley**

The La Jolla Indians were the first known human residents of the Carmel Valley area. Carmel Valley was a passing through point for the Missionaries during the early mission building era. The area was ranchland for many years until settlers came in and purchased the ranches and started building homes and towns the closest being Del Mar. Much of the growth due to the railroad. The area which is today Carmel Valley was left virtually free from home construction until the 1970's.



#### **Quick Contact List**

Carmel Valley Library: 858-552-1668 Carmel Valley Rec Center: 858-552-1616

Rec Center Pool: 858-552-1623

Carmel Valley Planning Board: 858-794-2500 Carmel Valley Rec Council: 858-552-1616 Miramar Noise Hotline: 858-577-4277



Carmel Valley News: email the editor: editor@sdranchcoastnews.com

Union Tribune: 760-476-8207 Union Tribune FYI: 760-476-8221

Union-Tribune North Coast Community, fax 760-476-8295

The Coast News - 760-436-9737

Del Mar Times: email the editor. editor@delmartimes.net North County Times: email the editor. editor@nctimes.com



Congregation Beth Am

5050 Del Mar Heights Road / San Diego, CA 92130 / (858) 481-8454

Grace Point Church (formerly Canyon Hills) 13340 Hayford Way / San Diego, CA 92130 / 858-481-0424

Church Of Jesus Christ Of LDS 12701 Torrey Bluff Drive / San Diego, CA 92130-4304 / 858-259-0443

St. Therese of Carmel

4343 Del Mar Trails Road, San Diego, CA 92130

858-481-3232, Fax: 858-481-3289

Catechetical Ministry: 858-481-4061

Email: ndempsey@sttheresecarmel.org / Diocese of San Diego

St. Peter's Episcopal Church

334 14th St. / Del Mar, CA 92014 / 858-755-1616

Horizon Christian Fellowship North County 6365 El Apajo Road / PO Box 9070 / Rancho Santa Fe, CA 92067 858-756-5599

Calvary Lutheran Church

424 Via de La Valle / Po Box 890 / Solana Beach, CA. 92075

Harbor Presbyterian Church

Office number: 858.755.7872 / E-Mail: PaulKim@Prodigy.net

Meets at 9:30 am on Sundays at the Torrey Pines High School auditorium.

Coast Christian Fellowship

858.663.6484, email info@coastchristianfellowship.org

Currently meeting at the Homewood Suites by Hilton, 11025 Vista Sorrento

Parkway (Torrey Hills), Sundays at 10 AM..

Faith Community Church By-The-Sea

Meet in the Del Mar Hilton Ballroom

1508 Windsor Road, Cardiff-by-the-Sea / 858-350-4950

Living Water Lutheran Church

Meets at the office building

12265 El Camino Real / San Diego, CA 92130 / 858-792-7691

Christian City Church

Meets at the CV Middle School

3800 Mykonos Lane / 760-804-8524, email info@cccsandiego.com







# Library

Our local library is a branch of the City of San Diego Public Library. The branch is still fairly new, having celebrated its fifth birthday in 2000.

#### **Carmel Valley Branch Library**

3919 Townsgate Drive / San Diego, CA 92130-2584 / 858-552-1668

Hours:

Mon, Wed: 12:30pm - 8:00pm Tue, Thu: 9:30am - 5:30pm Fri: 12:30pm - 5:30pm Sat: 9:30am - 2:30pm Sun: 1:00 - 5:00 pm

Phone Numbers:

Voice: 858-552-1668 / Dial-up access: 858-538-5107

Renewals-by-phone: 619-236-5826

Library materials can still be renewed from home by computer via the library's web site( http://www.sandiego.gov/public-library/) click on "library catalog search" button, and then on "Account & Renewals" button. You will need your library card number and PIN number (which is the last four digits of your home telephone number). The Carmel Valley Library is a branch library of the San Diego Public Library. The Friends of the Carmel Valley Library may be contacted by calling or writing the library.



#### **Parks & Recreation Center**

The new Community Park, opened in 1999, is a testament to the doggedness of the local Park & Recreation Council. A site that many deemed unacceptable (due to the slope) was terraced and turned into a gem. The site contains playing fields, pools and water slides, indoor and outdoor basketball courts, tennis courts, kids play areas and more.

Organized youth sports are increadibly popular, overloading all of the parks with thousands of kids who want to play soccer, softball, lacross, football and more So many kids want to play that even parks that were not designed for active sports use are being permitted for organized sports.

#### **Carmel Valley Recreation Center**

3777 Townsgate Drive, San Diego, CA 92130 858-552-1616 - www.sandiego.gov

Hours of Operation Monday - Friday 12:00pm - 7:45pm Saturday 9:00am - 1:45pm Sunday Closed

(Hours subject to change without prior notification)

For information on any Carmel Valley sports league, contact the Rec Center staff at 858-552-1616 or come to the Park & Rec Council meetings at the Rec Center, 1st Tuesday of each month, 7 pm.

North Shore Girls Softball: registration info, please contact the registrar at 858-





643-9790. Registration in December.

Del Mar Little League: Ages 6 to 12. Registration in December.

Solana Beach Little League Ages 6 to 12. Registration in December.

Carmel Valley Youth Baseball: A league for 4 and 5 year olds.

Del Mar/Carmel Valley Sharks Soccer League 858-794-8404. Recreational and

Competitive. Ages 5 to 18. Registration in April.

Carmel Valley Manchester Soccer: Also offers competitive play.

Pop Warner Football Registration in March/April.

Youth Basketball: The Rec Center and the Boys & Girls Club have youth

basketball leagues running most of the year. San Diego Youth Rugby: Rugby in Carmel Valley.



#### **Movies, Dining, Library Concerts**

The events and entertainment in Carmel Valley are centered around the parks and the library. The Carmel Valley Library presents two different music series, and many activities for kids (storytimes, arts & crafts, book clubs and more.) The Recreation Center hosts many classes and activities for kids and adults, including swim lessons, dance, team sports, art, gymnastics and bridge. There used to be summer concerts in the parks, but they are gone now. You might find some in the local shopping centers in July and August. See the Calendar for more on events.

Of course, there are a number of restaurants in Carmel Valley and a single movie theater, with more being easily accessible via the freeway.

The shopping centers in the area host a number of activities of their own. Del Mar Highlands Town Center has its own summer concert series in August. All the centers have activities for Halloween and Easter.

While there is not a great deal of arts and entertainment in Carmel Valley, there is a lot within the region. Balboa Park houses museums, a theater and a Science Center. There are many theaters and concert halls in downtown San Diego. Escondido has its Center for the Arts. Chula Vista has the Coors Amphitheater. Of course, we have attractions and amusement parks in abundance: The San Diego Zoo and Wild Animal Park, Legoland, Knotts Water Park (Soak City), Sea World, The Flower Fields, and (a bit further away) Disneyland, Universal Studios and Knotts Berry Farm. The Del Mar Fairgrounds hosts a number of equestrian events, the Thoroughbred Races in August, and the Del Mar Fair in June.

The North County Convention and Visitors Bureau and the San Diego Convention and Visitors Bureau have a wealth of information on the area.







#### **Education**

People come to Carmel Valley for the schools, which are some of the best in the nation. It may surprise new residents that the schools are not San Diego city schools, and there is not a single school district that is responsible for the space. Yet, there are enough students to go around! The average elementary school has 5 or more classes of kindergarteners, with around 800 students per elementary school! The Solana Beach School District covers the elementary schools in the northern part of Carmel Valley.

The Del Mar Union School District covers the elementary schools in the southern part of Carmel Valley. The district has schools in the hills just west of I-5, and a number of schools in Carmel Valley including Carmel Del Mar, Ashley Falls and Sage Canyon. Surprisingly, none of the schools operated by the Del Mar Union School District are actually in the City of Del Mar! Carmel Valley Middle School and Torrey Pines High School are operated by the San Dieguito School District.

Carmel Valley is immediately north of UCSD and the tech center that has developed around the University's campus.



#### **Del Mar Union School District**

225 Ninth Street / Del Mar CA 92014-2716 858-755-9301 / 858-755-4361 fax

#### **Elementary Schools**

Ashley Falls 13030 Ashley Falls Drive 858.259.7812 / fax 858.259.1828

Carmel Del Mar 12345 Carmel Park Drive 858.481.6789 / fax 858.481.7418

Del Mar Heights 13555 Boquita Drive

858.755.9367 / fax: 858.509.1412

Del Mar Hills 14085 Mango Drive


858-755-9763 / fax: 858-755-6107

Ocean Air 11444 Canter Heights Drive 858.481.4040

Sage Canyon 5290 Harvest Run Drive 858.481.7844 / fax: 858.481.7949

Sycamore Ridge 5333 Old Carmel Valley Road 858-755-1060 / fax 858-794-4500

Torrey Hills 10830 Calle Mar de Mariposa







#### **Solana Beach School District**

309 North Rios Avenue / Solana Beach CA 92075-1298 858-794-7100 / 858-794-7105 fax

#### **Elementary Schools**

Carmel Creek

4210 Carmel Center Rd. / San Diego, CA 92130

858-794-4400 / Fax: 858-794-4450

Solana Highlands

3520 Long Run Dr. / San Diego, CA 92130

858-794-4300 / Fax: 858-794-4350

Solana Pacific

3901 Townsgate / San Diego, CA 92130

858-794-4500 / Fax: 858-794-4550



#### San Dieguito Union High School District

710 Encinitas Blvd. / Encinitas, CA 92024-3357 760-753-6491 / 760-943-1542 fax

#### **Junior High Schools**

Carmel Valley Middle School 3800 Mykonos Lane / San Diego, CA 92130 858-481-8221

Earl Warren Junior High 155 Stevens Street / Solana Beach, CA 92075 858-755-1558

#### **High Schools**

Torrey Pines High School 3710 Del Mar Heights Road / San Diego, CA 92130 858-755-0125

Canyon Crest High School 5951 Village Center Loop Road / San Diego, CA 92130 858-350-0253







San Diego Jewish Academy Upper School (grades 6-10) 11860 Carmel Creek Road

voice (858) 704 3770 / fax (858) 704 3771 Lower School (grades K-5) 11860 Carmel Creek Road voice (858) 704 3761 / fax (858) 704-3701

Cathedral Catholic High School 5555 Del Mar Heights Road Phone (858) 523-4000 / Fax (858) 523-4097 www.cathedralcatholic.org

Notre Dame Academy pre-school to 8th grade 4345 Del Mar Trails Road 858.509.2300 / thesisters@ndasd.org

Del Mar Pines (grades K-6) 3975 Torrington Street / San Diego, CA 92130 / 858-481-5615

La Jolla Country Day 9490 Genessee Ave / 858-453-3440 www.ljcds.org

Fairbanks Country Day 6233 El Apajo / P.O. Box 8387 / Rancho Santa Fe, CA 92067 858-756-0500





# DEMOGRAPHIC & SOCIO ECONOMIC ESTIMATES Community Planning Area Carmel Valley



	Jan 1, 2016
Total Population	35,928
Household Population	35,928
Group Quarters Population	0
Persons Per Household	2.75

#### HOUSING AND OCCUPANCY

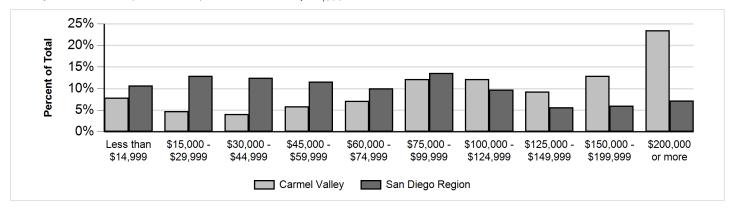
	Total Housing Units	Households	Vacancy Rate
Total Housing Units	13,535	13,043	3.6%
Single Family - Detached	6,643	6,484	2.4%
Single Family - Multiple-Unit	1,156	1,124	2.8%
Multi-Family	5,736	5,435	5.2%
Mobile Home and Other	0	0	

#### HOUSEHOLD INCOME

# Households by Income Category (2010 \$, adjusted for inflation)

	Less than	\$15,000-	\$30,000-	\$45,000-	\$60,000-	\$75,000-	\$100,000-	\$125,000-	\$150,000-	\$200,000
	\$15,000	\$29,999	\$44,999	\$59,999	\$74,999	\$99,999	\$124,999	\$149,999	\$199,999	or more
% of Total	8%	5%	4%	6%	7%	12%	12%	9%	13%	24%

# Median Household Income2016Adjusted for Inflation (2010 \$)\$116,460Not adjusted for inflation (current 2015\$)\$127,833



#### **IMPORTANT ADVISORY:**

Caution should be taken when using data for small population groups, particularly at small levels of geography. Minor adjustments were made (such as correcting the location of housing units that were erroneously allocated by the Census Bureau to roads and open space) to more accurately reflect the region's true population and housing distribution.

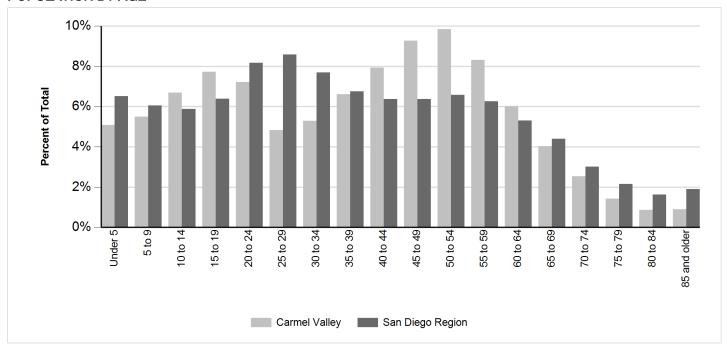
In addition, Census 2010 does not include information about structure type or household income. Those details and other demographic estimates shown here are developed from other sources, including the California Department of Finance E-5 estimates for cities and the County of San Diego County Assessor Records, vital events records from the California Department of Health, and income data from the U.S. Census Bureau American Community Survey.

Caution should always be taken when using data for small population groups, particularly at small levels of geography.

#### POPULATION BY GENDER AND AGE

	Total	Male	Female	Percent Female
Total Population	35,928	17,590	18,338	51%
Under 5	1,823	951	872	48%
5 to 9	1,972	957	1,015	51%
10 to 14	2,403	1,233	1,170	49%
15 to 17	1,657	826	831	50%
18 and 19	1,118	573	545	49%
20 to 24	2,590	1,346	1,244	48%
25 to 29	1,734	938	796	46%
30 to 34	1,899	907	992	52%
35 to 39	2,375	1,150	1,225	52%
40 to 44	2,850	1,347	1,503	53%
45 to 49	3,327	1,510	1,817	55%
50 to 54	3,535	1,708	1,827	52%
55 to 59	2,985	1,420	1,565	52%
60 and 61	936	455	481	51%
62 to 64	1,224	612	612	50%
65 to 69	1,446	735	711	49%
70 to 74	911	436	475	52%
75 to 79	509	218	291	57%
80 to 84	311	138	173	56%
85 and older	323	130	193	60%
Under 18	7,855	3,967	3,888	49%
65 and older	3,500	1,657	1,843	53%
Median Age	40.7	39.6	41.6	N/A

## **POPULATION BY AGE**



# POPULATION BY RACE, ETHNICITY AND AGE

#### Non-Hispanic

		Non-i lispanic					
	Hispanic	White	Black	American Indian	Asian & Pacific Isl.	All Other	
Total Population	5,312	20,629	725	48	8,143	1,071	
Under 5	540	828	64	7	301	83	
5 to 9	463	956	66	3	367	117	
10 to 14	482	1,129	60	5	583	144	
15 to 17	305	823	49	1	397	82	
18 and 19	184	588	30	1	271	44	
20 to 24	461	1,395	62	1	555	116	
25 to 29	312	942	44	4	373	59	
30 to 34	389	1,025	64	5	366	50	
35 to 39	327	1,317	39	2	623	67	
40 to 44	385	1,516	50	2	838	59	
45 to 49	319	1,894	47	4	991	72	
50 to 54	357	2,164	51	1	899	63	
55 to 59	350	2,002	26	2	567	38	
60 and 61	89	685	6	0	141	15	
62 to 64	87	915	13	1	198	10	
65 to 69	94	1,071	18	4	242	17	
70 to 74	70	646	16	1	168	10	
75 to 79	31	330	9	3	125	11	
80 to 84	35	192	6	1	72	5	
85 and older	32	211	5	0	66	9	
Under 18	1,790	3,736	239	16	1,648	426	
65 and older	262	2,450	54	9	673	52	
Median Age	28.5	44.3	28.6	32.0	41.4	22.8	